

STB 62 A&E Diversions Refresher

NAME:(PLEASE PRINT CLEARLY)
DATE OF BRIEFING:	
BRIEFED BY:	
STB 62: A&E Diversions Refresher	
The purpose of this Service-Training Brief is to assist us in the service we	provide to our customers.
The Training Team/Co-ordinator is responsible for delivering this brief to page of the brief, this will then be kept in your training file and the info systems. The brief content pages may be kept for reference as required.	
The information contained in this brief supersedes all previous coprocedures.	mmunications, manuals o
STB 62 – A&E Diversions Refresher	Signed
I have received a face to face briefing	
I fully understand the briefing and will implement this training.	
I have discussed any queries.	
STB	Date
Added to Rotamaster	
·	

VERSION CONTROL

DATE	CHANGE	CHANGED BY
24/01/14	Original Version	CY
06/10/15	Reference to Stafford and Walsall removed	CY
18/07/18	Reviewed	SBi

Author or Department	Issue Date	Version	Document Ref	Approved By	Approval Date	Next Review	Dago 1
Training	January 14	V1.2	STB-062	Training	January 14	July 21	Page 1

A&E Diversions: Applicable to Heartlands, Good Hope, Solihull,

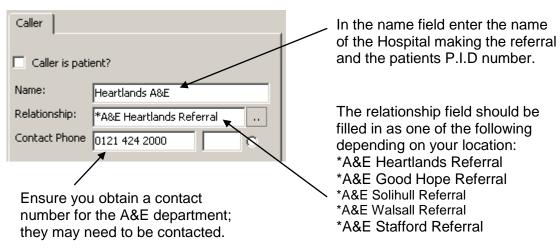
When a Patient arrives at the Primary Care Centre, you must ensure they meet the referral criteria. This information is documented in procedure CL23

It is vitally important when a referral is made from A&E that we capture all of the patient demographic details as well as the patients recorded hospital PID number, this information is imperative not only to keep an accurate paper trail for the patients clinical record but also ensures accurate invoicing to the local CCG.

Booking a Call on to the Adastra System

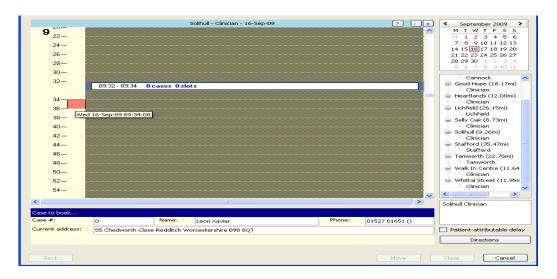
Enter the patient demographic details from the Hospital referral form, confirming the details with the patient if the information is not clear or certain information is missing. If we do not cover the GP/Surgery enter A & E Diversion in the Dr field.

In the call origin / relationship to caller field enter the information as explained below:



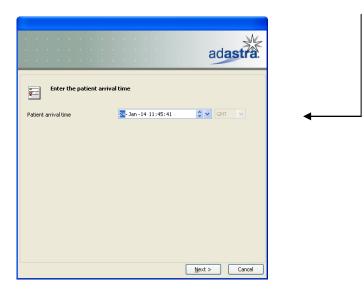
*A&E Heartlands Referral	*A&E Solihull Referral
*A&E Good Hope Referral	

Now you can move onto the details tab and enter the patients reported condition and click on Select case type [OOH A&E Diversion] and case priority as appropriate. You can now book the patient into your Treatment Centre diary to be seen by a BADGER clinician.

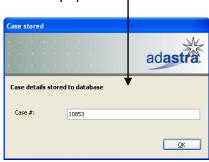


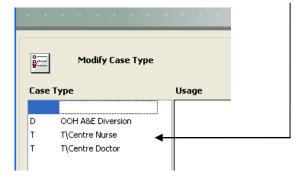
Click on **next** – You will now be presented with the booking arrival time screen:

Author or Department	Issue Date	Version	Document Ref	Approved By	Approval Date	Next Review	Dana 0
Training	January 14	V1.2	STB-062	Training	January 14	July 21	Page 2



Once the Patients arrival screen has been entered click on next. The case will now be stored on the database and a case number will be presented. This number should be recorded on the A&E paperwork.





You can now book your patient into the T/Centre diary.